




FOR REAL COOKS







GOLDLINE SERIES FEATURES



Sizzle. Simmer.

More power and more control, for real cooks. The food we love to cook is all about flavours, textures and smells. They are the sensory elements that combine to make the standout recipes and memorable dishes that we have all grown to love and continue to return to our kitchens to cook for our families and friends. These powerful elements are the mouthwatering result of correct cooking methods. When applied, fresh produce will release these into a dish creating depths and layers of flavours, textures and smells, only obtainable from both the "sizzle" of a high end powerful flame and the "simmer", of a consistent and stable low end flame. Goldline cooktops – more power, more control, for real cooks.

Features

- New Dual Control Wok burner
- Precise outer ring flame control
- Precise inner ring flame control
- Movable Wok stand/support
- New flat finger cast iron pan support





NEW 'DUAL CONTROL' SERIES

The new range of Goldline "Dual Control" cooktops are the perfect inclusion to any modern kitchen design. They have increased thermal efficiency, three sized burner integration, both inner and outer Wok flame control, and are available in a 5 burner configuration. The inclusion of a "Dual Control" Wok burner, that incorporates all of Goldline's key features, makes for an impressive and practical choice when next in the market to buy new or replace your existing cooktop. We have maintained our existing cut-out sizes, so the new "Dual Control" series will easily install back in to a narrow benchtop cut-out. A clever layout, direct flame and high powered output, all continue to deliver the functionality and control needed for all types of cooking styles.

11...direct flame and high poweredoutput, continue to deliver the functionality and control needed for all types of cooking styles. **11**



'Z' SERIES

With modern lines, beveled edging, heavy duty cast iron, movable Wok support and complementing control knobs, Goldline's new "Z" series range of cooktops are a standout inclusion to any modern kitchen. We have maintained our cut-out sizing, so the new "Z" series will drop straight into your narrow benchtop. Solid brass burner bases and rings.

A functional layout and high powered Wok design all continue to deliver functionality and direct flame heat for all cooking styles.

Dual Control Features

- Australian Made
- Dual Wok Flame Control (INNER/OUTER)
- Fully AGA (Australian Gas Association) Approved
- Available in Natural Gas or LPG
- Flame Failure Device (FFD)
- Electronic Ignition
- Beveled edged glass



Z series Features

- Australian Made
- Fully AGA (Australian Gas Association) Approved
- Available in Natural Gas or LPG
- Flame Failure Device (FFD)
- Electronic Ignition
- Beveled edged glass



4 & 5 BURNER COOKTOPS





DUAL CONTROL

60cm & 90cm cooktops

Flame control, for real cooks. Dual Wok Burner, multi flame control. Our Goldline Dual Control cooktop range steps up functionality by incorporating a dual controlled Wok burner for more user control and precise heat settings. The main outer ring heat setting can be controlled separately from the inner ring flame setting. This feature allows the burner to be used from the initial "sizzle" to the ending "simmer", without the need to ever move the pot or pan to an adjoining smaller burner.



5 BURNER 90CM GLASS (GLDUAL5BZNG-CAST)





4 BURNER 90CM GLASS (GLDUAL4BZNG-CAST)



4 BURNER 60CM GLASS (GLDUAL704BZNG-CAST)

Key Features

- Colour: Black Glass
- Available in both Natural Gas and LPG
- Cast Iron pan support with Wok trivet



4 BURNER COOKTOPS



'Z' SERIES

60cm & 90cm cooktops

Premium components, elegant styling and safety features all make up the standard in Goldline's 'Z' series range. A perfect replacement for narrow benches. Also having built in Flame Failure Device (FFD), cast iron pan supports with movable Wok stand, beveled edged glass and solid brass burner bases and flame rings, makes Goldline's 'Z' series a standout "value vs features" choice for your next cooktop purchase.

Key Features

- Colours: Black or White
- Available in both Natural Gas and LPG
- Glass or stainless steel construction*
- Cast Iron with Wok trivet or enamel pan supports







4 BURNER 90CM GLASS (GL4BZNG-CAST)



4 BURNER 90CM STAINLESS STEEL (GL4SSZNG-CAST)



4 BURNER 60CM GLASS (GL704WZNG-CAST)

We love the convenience of fast cooking meals with Goldline.



1, 2 & 3 BURNER COOKTOPS





'Z' SERIES

50cm, 60cm, 75cm & 85cm cooktops

Premium components, elegant styling and safety features all make up the standard in Goldline's 'Z' series range. A perfect replacement for narrow benches. Also having built in Flame Failure Device (FFD), cast iron pan supports - with movable Wok stand, beveled edged glass and solid brass burner bases and flame rings, makes Goldline's $^\prime Z^\prime$ series a standout "value vs features" choice for your next cooktop purchase.



3 BURNER 60CM GLASS (GL603BZNG-CAST)





3 BURNER 50CM GLASS (GL3BZNG-CAST)

Key Features

- Colours: Black or White
- Available in both Natural Gas and LPG
- Glass or stainless steel construction*
- Cast Iron with Wok trivet or enamel pan supports



2 BURNER 50CM GLASS (GL2BZNG-CAST)



1 BURNER 50CM GLASS (GL301BZNG-CAST)



COOKTOP SPECIFICATIONS

DUAL CONTROL COOKTOPS


MODEL	BURNER/S		ا	MATERIAL	COLOUR	PAN Support	CUT-OUT (L X W)	TRAY SIZE (L X W X H)	OVERALL SIZE (L X W)
	Wok	Boiler	Simme	er					
GLDUAL5BZNG-CAST	1 Dual Contol	2	2	Glass	Black	Cast-Iron	885mm x 405mm	880mm x 400mm x 41mm	930mm x 500mm
GLDUAL5BZLPG-CAST	1 Dual Contol	2	2	Glass	Black	Cast-Iron	885mm x 405mm	880mm x 400mm x 41mm	930mm x 500mm
GLDUAL4BZNG-CAST	2 Dual Contol	1	1	Glass	Black	Cast-Iron	885mm x 405mm	880mm x 400mm x 41mm	930mm x 450mm
GLDUAL4BZLPG-CAST	2 Dual Contol	1	1	Glass	Black	Cast-Iron	885mm x 405mm	880mm x 400mm x 41mm	930mm x 450mm
GLDUAL704BZNG-CAST	1 Dual Contol	2	1	Glass	Black	Cast-Iron	601mm x 473mm	596mm x 468mm x 41mm	640mm x 520mm
GLDUAL704BZLPG-CAST	1 Dual Contol	2	1	Glass	Black	Cast-Iron	601mm x 473mm	596mm x 468mm x 41mm	640mm x 520mm

90CM (900MM) COOKTOPS

MODEL	BURNE	BURNER/S		COLOUR	PAN Support	CUT-OUT (L X W)	TRAY SIZE (L X W X H)	OVERALL SIZE (L X W)
	Wok	Boiler						
GL4BZNG-CAST	2	2	Glass	Black	Cast-Iron/Enamel	885mm x 405mm	880mm x 400mm x 41mm	930mm x 450mm
GL4BZLPG-CAST	2	2	Glass	Black	Cast-Iron/Enamel	885mm x 405mm	880mm x 400mm x 41mm	930mm x 450mm
GL4WZNG-CAST	2	2	Glass	White	Cast-Iron/Enamel	885mm x 405mm	880mm x 400mm x 41mm	930mm x 450mm
GL4WZLPG-CAST	2	2	Glass	White	Cast-Iron/Enamel	885mm x 405mm	880mm x 400mm x 41mm	930mm x 450mm
GL4SSZNG-CAST	2	2	Metal	Stainless Steel	Cast-Iron/Enamel	885mm x 405mm	880mm x 400mm x 41mm	930mm x 450mm
GL4SSZLPG-CAST	2	2	Metal	Stainless Steel	Cast-Iron/Enamel	885mm x 405mm	880mm x 400mm x 41mm	930mm x 450mm

60CM (600MM) COOKTOPS

MODEL	BURNE	ER/S	MATERIAL	COLOUR	PAN SUPPORT	CUT-OUT (L X W)	TRAY SIZE (L X W X H)	OVERALL SIZE (L X W)
	Wok	Boiler						
GL704BZNG-CAST	1	3	Glass	Black	Cast-Iron/Enamel	601mm x 473mm	596mm x 468mm x 41mm	640mm x 520mm
GL704BZLPG-CAST	1	3	Glass	Black	Cast-Iron/Enamel	601mm x 473mm	596mm x 468mm x 41mm	640mm x 520mm
GL704WZNG-CAST	1	3	Glass	White	Cast-Iron/Enamel	601mm x 473mm	596mm x 468mm x 41mm	640mm x 520mm
GL704WZLPG-CAST	1	3	Glass	White	Cast-Iron/Enamel	601mm x 473mm	596mm x 468mm x 41mm	640mm x 520mm
GL603BZNG-CAST	1	2	Glass	Black	Cast-Iron/Enamel	553mm x 473mm	548mm x 468mm x 41mm	640mm x 500mm
GL603BZLPG-CAST	1	2	Glass	Black	Cast-Iron/Enamel	553mm x 473mm	548mm x 468mm x 41mm	640mm x 500mm
GL603WZNG-CAST	1	2	Glass	White	Cast-Iron/Enamel	553mm x 473mm	548mm x 468mm x 41mm	640mm x 500mm
GL603WZLPG-CAST	1	2	Glass	White	Cast-Iron/Enamel	553mm x 473mm	548mm x 468mm x 41mm	640mm x 500mm



3 BURNER COOKTOPS

MODEL	BURNE	ER/S	MATERIAL	COLOUR	PAN Support	CUT-OUT (L X W)	TRAY SIZE (L X W X H)	OVERALL SIZE (L X W)
	Wok	Boile	r					
GL3BZNG-CAST	2	1	Glass	Black	Cast-Iron/Enamel	815mm x 405mm	810mm x 400mm x 51mm	860mm x 450mm
GL3BZLPG-CAST	2	1	Glass	Black	Cast-Iron/Enamel	815mm x 405mm	810mm x 400mm x 51mm	860mm x 450mm
GL3SSZNG-CAST	2	1	Metal	Stainless Steel	Cast-Iron/Enamel	815mm x 405mm	810mm x 400mm x 51mm	860mm x 450mm
GL3SSZLPG-CAST	2	1	Metal	Stainless Steel	Cast-Iron/Enamel	815mm x 405mm	810mm x 400mm x 51mm	860mm x 450mm
GL3WSoftNG-CAST	2	1	Glass	White	Cast-Iron/Enamel	815mm x 405mm	810mm x 400mm x 51mm	860mm x 450mm
GL3WSoftLPG-CAST	2	1	Glass	White	Cast-Iron/Enamel	815mm x 405mm	810mm x 400mm x 51mm	860mm x 450mm

2 BURNER COOKTOPS

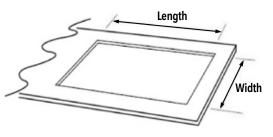
MODEL	BURNER/S	MATERIAL	COLOUR	PAN Support	CUT-OUT (L X W)	TRAY SIZE (L X W X H)	OVERALL SIZE (L X W)
	Wok						
GL2BZNG-CAST	2	Glass	Black	Cast-Iron/Enamel	665mm x 345mm	660mm x 340mm x 51mm	750mm x 450mm
GL2BZLPG-CAST	2	Glass	Black	Cast-Iron/Enamel	665mm x 345mm	660mm x 340mm x 51mm	750mm x 450mm
GL2WSoftNG-CAST	2	Glass	White	Cast-Iron/Enamel	665mm x 345mm	660mm x 340mm x 51mm	750mm x 450mm
GL2WSoftLPG-CAST	2	Glass	White	Cast-Iron/Enamel	665mm x 345mm	660mm x 340mm x 51mm	750mm x 450mm

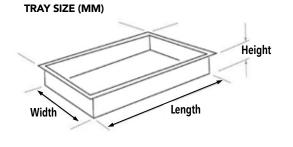
1 BURNER COOKTOPS

MODEL	BURNER/S	MATERIAL	COLOUR	PAN Support	CUT-OUT (L X W)	TRAY SIZE (L X W X H)	OVERALL SIZE (L X W)
	Wok						
GL301BZNG-CAST	1	Glass	Black	Cast-Iron/Enamel	265 mm x 475mm	260mm x 470mm x 41mm	510mm x 300mm
GL301BZLPG-CAST	1	Glass	Black	Cast-Iron/Enamel	265 mm x 475mm	260mm x 470mm x 41mm	510mm x 300mm











^{*}Stainless Steel models are available in GL4SS or GL3SS only







WWW.GOLDLINECORP.COM.AU

A'Vard Industries Pty. Ltd.
58-60 Quantum Close, South Dandenong Victoria 3175 Australia
Phone: (03) 9799 9660 Email: info@goldlinecorp.com.au





